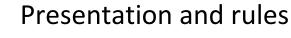


Project Number: 2020-1-PL-KA202-082075



### Toolkit 2 Learning Unit 2





### **Post intervention**

Developed by IAAP - INSTITUT ALFRED ADLER DE PARIS





# L.U. 2 – Post Intervention Presentation and rules



#### 1. KNOWING MEMBERS

Question: Do the team members know each other?

Activity 1a: singing names



#### 2. COORDINATOR PRESENTATION

Question: Do members already know the coordinator?

Activity 2a: Present yourself as coordinator



#### 3. FEELING THE TEAM

•Question: As coordinator, do you feel your team has a sensory and emotional awareness

about their group ?Activity 3a: The wave



#### 4. EMPOWERMENT AND SAFETY

•Questions: Do members feel committed, confident and close-knit?

Activity 4a: The chrysalis



#### 5. PRESENTATION ON THE FIELD

• Question: Do members know how to present themselves and team to the victims?

Activity 5a: Presenting on the field

N.B. : all exercices can be used in pré-acute phase, acute phase and follow up but with variations depending on the time you have.



## 1 – Knowing members



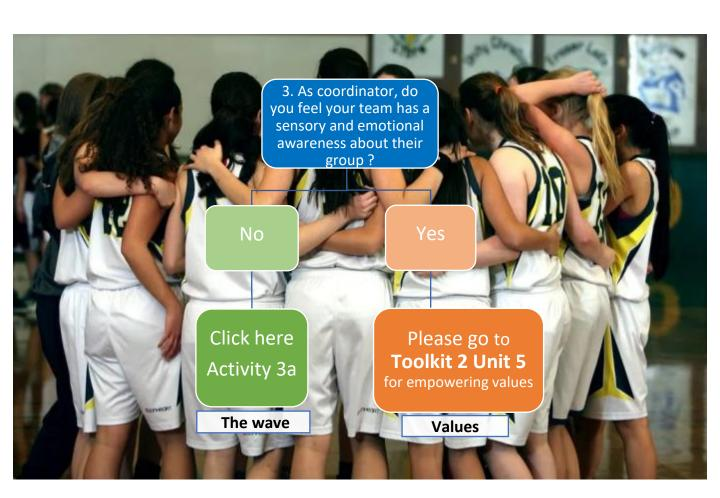


# 2 – Coordinator presentation






## 3 – Feeling the team



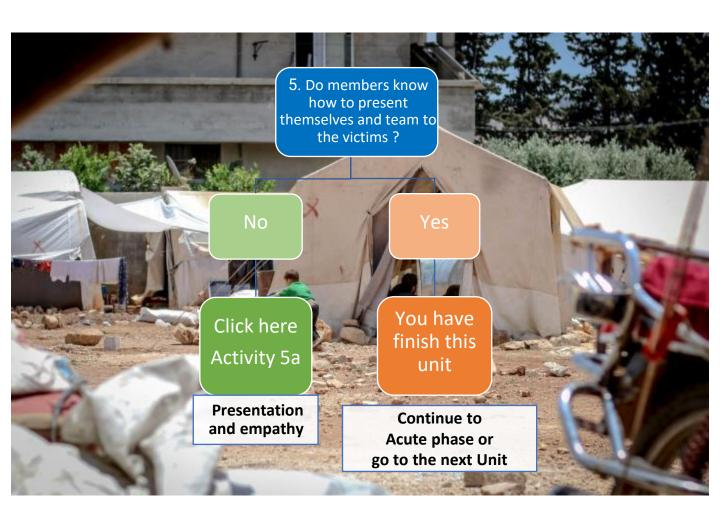


# 4 – Empowerment and safety





## 5 – Presentation on the field





# Toolkit 2 Learning Unit 2

### Presenting rules and competences

### References

### Pexels website:

Neplok Aleksandr – Personnes, Ievage, Homme, Soir
Pixabay - Trois Personnes Assises à Côté De La Table / chapeaux ciel
Case Patrick - Les Gens Pagayer Sur Le Bateau à Rames Blanc
Cottonbro — Team planing
Ahmed Akacha — réfugié





# Toolkit 2 Learning Unit 2



### **THANK YOU!**

You have finished this section

You can go to the acute phase section if you need Or Go to the next Unit